

3rd ITF Statistical Meeting 17-18 March 2016 - PARIS

6.4 – Transport Benchmarking Indicators







The project

Request to produce indicators for a better comparison of transport statistics across countries

Based on available data – no need for new data collection

Comparison across countries in a given year, comparison of countries in time





- Transport infrastructure
- Transport equipment
- Transport measurement
- ➤ Traffic
- Economic and social
- Safety
- Energy and environment



Transport infrastructure

➢ Rail, road and airport density

Distribution of road network by road type (motorways, urban roads)

- Distribution of railways network (electrified lines, high-speed lines)
- > Inland infrastructure investment per GDP by transport mode
- > Inland infrastructure investment per capita by transport mode

Distribution of inland infrastructure investment by transport mode



Transport equipment

- Road motor vehicles per GDP by category
- > Road motor vehicles per capita by category
- Distribution of road motor vehicles
- First registrations of brand new road vehicles per GDP
- > First registrations of brand new road vehicles per capita
- Capacity of rail vehicles and flights per GDP
- Capacity of rail vehicles and flights per capita



Transport measurement

Freight transport by mode per GDP (rail, road, inland waterways, air)

- Passenger transport by mode per GDP (rail, road, air)
- Distribution of freight and passenger transport by mode



Traffic

- Road traffic per GDP
- > Road traffic per road motor vehicle



Economic and social

- Household expenditure for transport on total household expenditure
- Employment in the transport sector
- Contribution of transport to the total value added





➢ Fatalies per capita

- > Fatalities per road motor vehicle
- Fatalities per vehicle-km



Energy and environment

- \succ CO₂ emissions from transport per GDP
- \succ CO₂ emissions from transport per capita
- \succ Distribution of CO₂ emissions by transport mode
- Motor fuel deliveries per GDP
- > Motor fuel deliveries per capita and per road motor vehicle



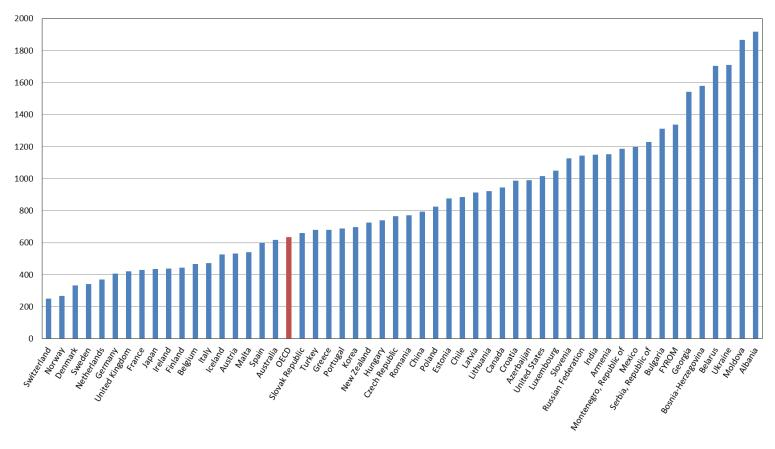
Sources

> ITF Investment in Transport Infrastructure Questionnaire

- > ITF Quarterly Transport Questionnaire
- > ITF Trends in the Transport Sector
- IRTAD database
- External sources: World Bank, Eurostat, ICAO, OECD

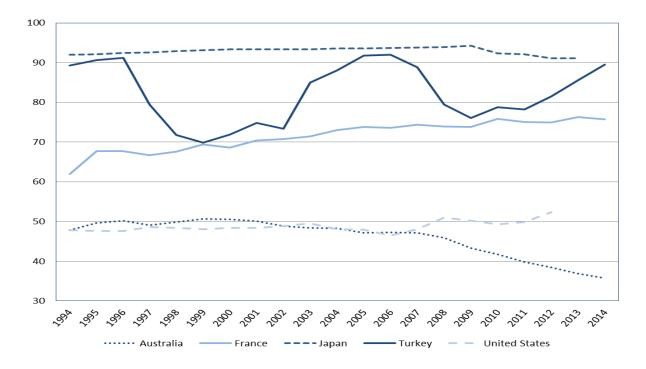


 CO_2 emissions in tonnes per one thousand units of GDP, 2013



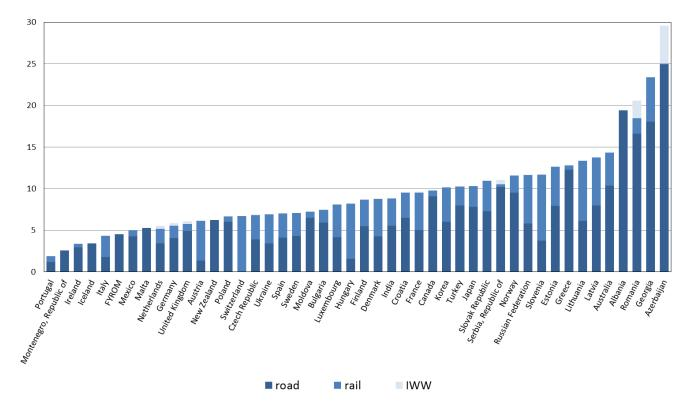


Share of road freight transport on total inland freight transport, 1994-2014



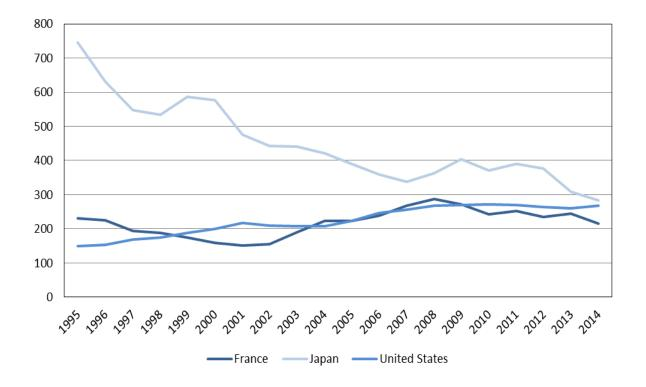


Rail, road and inland waterways infrastructure investment per one thousand units of GDP (current US\$), 2014





Road infrastructure investment per capita (current US\$), 1995-2014





Questions?

Comments?

Suggestions?



Thank you

Rachele POGGI T +33 (0)1 45 24 87 40 rachele.poggi@itf-oecd.org

Postal address 2 rue Andre Pascal 75775 Paris Cedex 16



