

Regional Facts and Figures North America

Session: Motorcycling in the regions 10 June 2021, 14h-16h CEST

Jeffrey Michael, Johns Hopkins University





Regional facts and figures – North America



- U.S. Population: 328 million
- GDP per capita: \$54,225
 - World: \$15,469
- Policies and legislative instruments:
 - Divided Federal/ State authority
- Canada Population: 38 million
- GDP per capita: \$44,018
 - World: \$15,469
- Policies and legislative instruments:
 - Divided Federal/ Provincial authority

PTW in different regions in the world – North America



Motorcycle use

U.S. Leisure Market

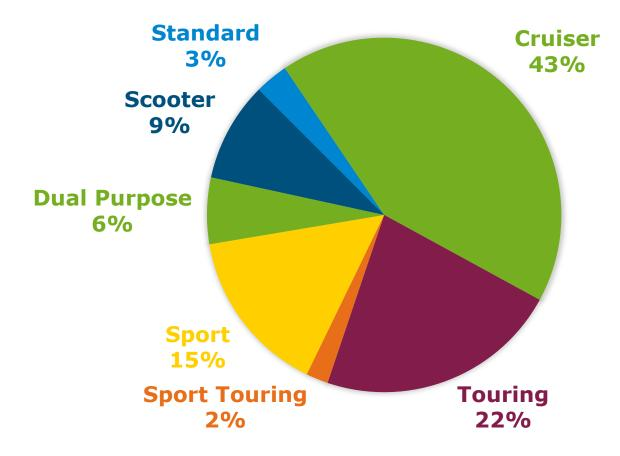
Male: Female:	81% 19%
Median age:	50 years
College education:	24%
Median Household Income:	\$62,500





Motorcycle use

U.S. ON-ROAD MOTORCYCLE REGISTRATIONS 2018

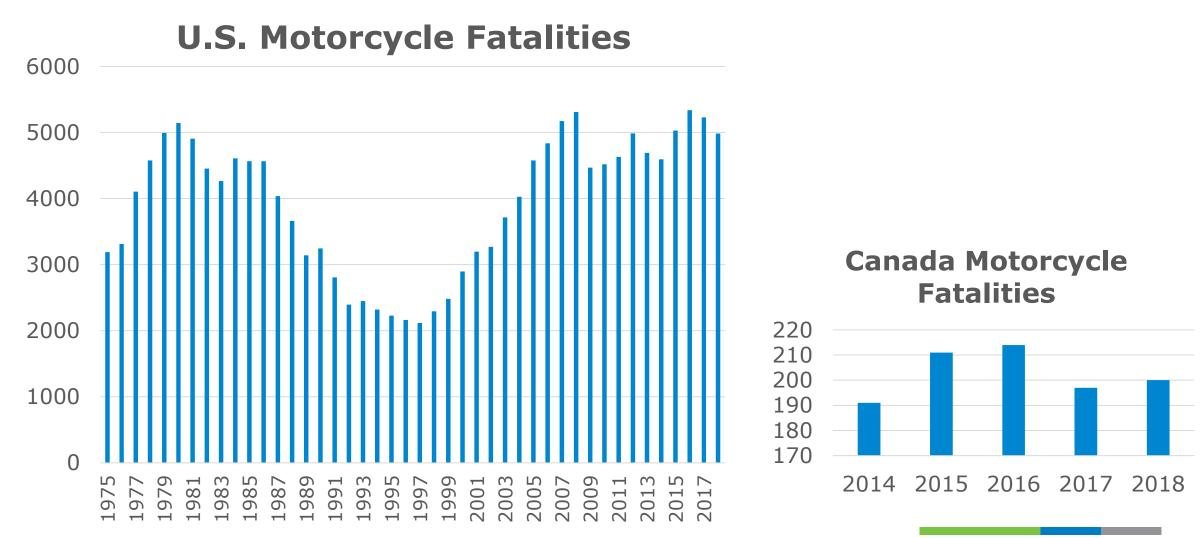




12.2 million motorcycles in use8% of U.S. households with 1 or more32.3 billion kms/year (1.4% of pass. cars)730,000 motorcycles registered in Canada



Motorcycle safety situation



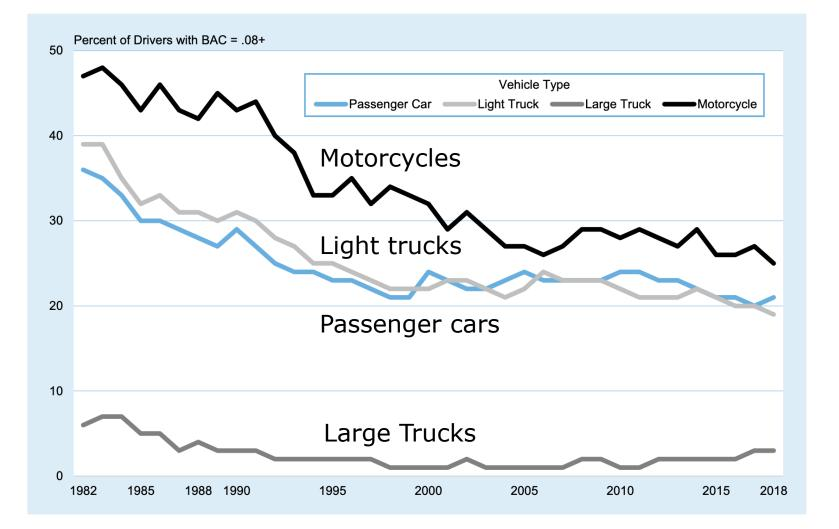


Motorcycle safety situation

Proportion Involved in Fatal Crashes while Speeding WEEKDAY/WEEKEND **Large Truck Drivers MOTORCYCLE DEATHS Light Truck Drivers** Weekend Weekday 48% 52% **Passenger Car Drivers Motorcycle Riders** 0% 5% 10% 15% 20% 25% 30% 35%



Motorcycle safety situation



Proportion of Drivers and Riders with Blood Alcohol above the legal limit (0.08% BAC)



Sustainable practices

Gig Economy

• Status: ridesharing services in the U.S. have had a slow uptake of motorcycles.

Shared e-mopeds

- Small but growing market. Programs in 6 cities.
- Sustainable mobility niche

First Responder Fleet Use

- Long tradition of motorcycle use by law enforcement agencies for enforcement of traffic laws and as escort.
- Motor Officers receive advanced training including policespecific needs such as pursuit





Training and licensing

Training & Education

- Motorcycle Safety Foundation (MSF) provides a standardized curriculum for new and experienced riders.
 - Over 1,500 locations and 120,000 annual students.
- States of Oregon and Idaho have their own curriculum.

Licensing

- States have authority for operator licensing
- Most states have age and training requirements
- Some states have additional permit test and license test requirements



Road infrastructure

Motorcyclist Challenges

- Lack of Visual Recognition
- Road Hazards
- Exposure to Road Furniture
- Crash Barriers

Deteriorating Infrastructure

- More than 40% of public roadways are in mediocre or poor condition
- Roadway design features a contributing factor in approximately one-third of traffic fatalities

Safe System Momentum

• Bipartisan support in U.S. Surface Transportation Bill





Vehicle Safety and Intelligent Transport Systems

Consensus on the Potential of ITS for Motorcycling

2018 US DOT report highlights benefits and gaps, recommends:

- Research
 - Better data systems
 - Evaluate real-world benefits of new technologies
- Engagement
 - Motorcycle community input could improve technology and stimulate acceptance
- Collaboration
 - Harmonize research between vehicle platforms





Questions?

Acknowledgement for information to:











